

Ticker: MSUF

# Magellan Sustainable Fund (Managed Fund)

ARSN: 645 516 187 | APIR: MGE8722AU

- A high conviction (20-50 securities), high quality focus, low turnover portfolio.
- Designed for capital preservation in adverse markets, whilst delivering attractive absolute risk-adjusted returns through the economic cycle.
- Portfolio construction incorporates detailed macroeconomic analyses to capture opportunities whilst mitigating risks, alongside the application of both fixed and dynamic risk limits.
- · Investors can buy or sell units on Chi-X like any other listed security or apply and redeem directly with the Responsible Entity.

### **Fund Facts**

**Fund Features** 

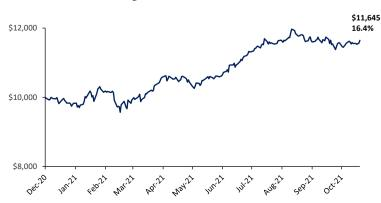
Portfolio Manager	Domenico Giuliano	
Structure	Global Equity Fund, A\$ Unhedged	
Inception Date	11 December 2020	
Management Fee <sup>1</sup>	1.35% per annum	
Buy/Sell Spread <sup>1,2</sup>	0.07%/0.07%	
Minimum Investment Size <sup>2</sup>	AUD\$10,000	
Fund Size / NAV Price	AUD \$9.1 million / \$2.8546 per unit	
Distribution Frequency	Semi-annually	
Performance Fee <sup>1</sup>	10.0% of the excess return of the units of the Fund above the higher of the Index Relative Hurdle (MSCI World Net Total Return Index (AUD)) and the Absolute Return Hurdle (the yield of 10-year Australian Government Bonds). Additionally, the Performance Fees are subject to a high-water mark.	
iNAV tickers Bloomberg (MSUF AU Equity) Refinitive (MSUF.CHA) IRESS (MSUF.CXA)	Solactive iNAV MSUFAIV MSUFAUDINAV=SOLA MSUFAUDINAV	ICE INAV MSUFAUIV Index MSUFAUIV.P MSUF-AUINAV.NGIF
Carbon Intensity <sup>3</sup> (CO <sub>2</sub> t/US\$1m revenue)	Fund: 19	Index+: 131

<sup>&</sup>lt;sup>1</sup>All fees are inclusive of the net effect of GST.

# Fund Performance\*

	Fund (%)	Index (%)+	Excess (%)
1 Month	1.1	1.6	-0.5
3 Months	0.6	1.6	-1.0
Since Inception	16.4	22.4	-6.0

# Performance Chart growth of AUD \$10,000\*

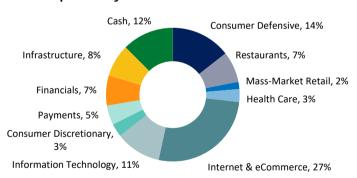


- **Environmental, Social, Governance and Low Carbon** •Integrated proprietary ESG risk assessment process and low carbon framework
  - Companies with material exposures to businesses considered detrimental to society or environment are removed from the universe, including exposures to tobacco, alcohol, gambling, adult entertainment and weapons, amongst other exposures as determined from time to time by
  - •Companies are reviewed for the materiality of their exposures to environmental, social and governance issues, with assessments incorporated into our perspectives on business risks.
  - •We overlay our proprietary Low Carbon framework to deliver a portfolio with much lower carbon risk exposure than world markets.

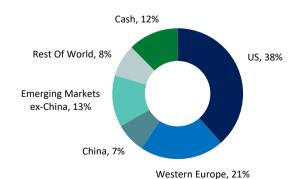
# Top 10 Holdings

rop to riotalings	
In alphabetical order	Sector#
Alibaba Group Holding Ltd	Internet & eCommerce
Alphabet Inc	Internet & eCommerce
McDonald's Corporation	Restaurants
Meta Platforms Inc	Internet & eCommerce
Microsoft Corporation	Information Technology
Nestle SA	Consumer Defensive
Netflix Inc	Internet & eCommerce
Reckitt Benckiser Group	Consumer Defensive
US Bancorp	Financials
Yum! Brands Inc	Restaurants

# Sector Exposure by Source of Revenue#



## Geographical Exposure by Source of Revenue#



<sup>&</sup>lt;sup>2</sup>Only applicable to investors who apply for units directly with the Responsible Entity.

<sup>&</sup>lt;sup>3</sup> As at 30 September 2021. Carbon intensity data available on a quarterly basis. Certain information ©2021 MSCI ESG Research LLC. Reproduced by permission.

Index is the MSCI World NTR Index (AUD).
Calculations are based on exit price with distributions reinvested, after ongoing fees and expenses but excluding individual tax, member fees and entry fees (if applicable). Fund Inception 11 December 2020. Returns denoted in AUD

<sup>#</sup> Sectors are internally defined. Geographical exposure is calculated on a look through basis based on underlying revenue exposure of individual companies held within the portfolio. Exposures may not sum to

