

Magellan Global Fund

ARSN: 126 366 961

Key Facts

nish Douglass bal Equity Fund, \$AUD unhedged Ily 2007 5% 0%/0.10%
ıly 2007 5%
5%
0%/0 10%
57670.1070
0 \$5,598.1 million
0% of the excess return of the units of the d above the higher of the Index Relative dle (MSCI World Net Total Return Index D)) and the Absolute Return Hurdle (the yield 0-year Australian Government Bonds). litionally, the Performance Fees are subject to gh water mark.

¹All fees are exclusive of the net effect of GST

AUD Performance²

	Fund (%)	Index (%) ³	Excess (%)
1 Month	1.0	1.6	-0.6
3 Months	-0.2	1.9	-2.1
6 Months	-3.0	1.0	-4.0
1 Year	9.0	15.3	-6.3
2 Years (% p.a.)	23.0	25.5	-2.5
3 Years (% p.a.)	23.7	20.8	2.9
5 Years (% p.a.)	15.2	10.0	5.2
7 Years (% p.a.)	9.4	1.8	7.6
Since Inception (% p.a.)	9.6	2.0	7.6

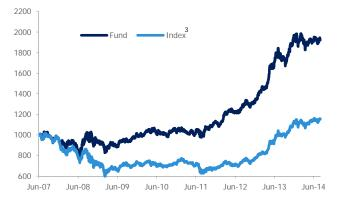
Top 10 Holdings

In alphabetical order	
DirecTV	Consumer Discretionary
eBay Inc	Information Technology
Lowe's Co Inc	Consumer Discretionary
Microsoft Corp	Information Technology
Nestlé SA	Consumer Staples
Oracle Corp	Information Technology
Target Corp	Consumer Discretionary
Tesco PLC	Consumer Staples
Wal-Mart Stores Inc	Consumer Staples
Yum! Brands Inc	Consumer Discretionary

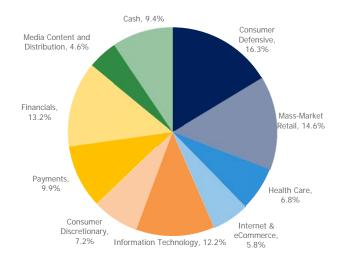
Regional Breakdown

	% of Fund
Multinational ⁴	40.9
North America	42.1
United Kingdom	7.6
Australia	0.0
Europe	0.0
Japan	0.0
Asia Ex-Japan	0.0
Cash	9.4
Total	100

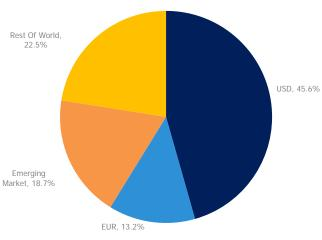
Performance Chart growth of AUD \$1,000²



Industry Exposure by Source of Revenues⁵



Geographical Exposure by Source of Revenues⁵



²Calculations are based on exit price with distributions reinvested, after ongoing fees and expenses but excluding individual tax, member fees and entry fees (if applicable). Fund Inception 1 July 2007. MSCI World Net Total Return Index (AUD) ⁴Multinational: Greater than 50% of revenues outside home country.

"Calculated on a look through basis based on underlying revenue exposure of individual companies held within the portfolio – Magellan defined sectors.

Important Information: Units in the Magellan Global Fund (Fund) are issued by Magellan Asset Management Limited (ABN 31 120 593 946, AFS Licence No 304 301). Past performance is not necessarily indicative of future results and no person guarantees the future performance of the Fund, the amount or timing of any return from it, or that it will achieve its investment objective. This material has been provided for general information purposes and must not be construed as investment advice. This material has been prepared without taking into account the investment objectives, financial situation or particular needs of any particular person. Investors should consider obtaining professional investment advice taliced to their specific circumstances and should read the relevant Product Disclosure Statement (PDS) prior to making any investment decisions. The PDS is available at www.magellangroup.com.au or can be obtained by calling 02 8114 1888.