

Magellan Global Equities Fund (Currency Hedged) (Managed Fund)

ARSN: 606 840 206 ASX code: MHG

Fund Facts

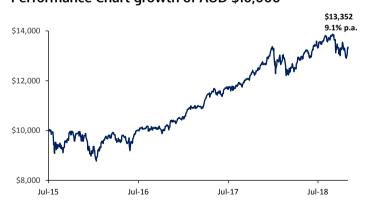
Portfolio Manager	Hamish Douglass		
Structure	ASX-quoted Global Equities Fund, \$AUD Hedged		
Inception Date	4 August 2015		
Management & Administration Fee ¹	1.35% per annum		
Fund Size	AUD \$76.6 million		
Distribution Frequency	Annually at 30 June		
Performance Fee ¹	10.0% of the excess return over the higher of the Index Relative Hurdle (MSCI World Net Total Return Index (hedged to AUD)) and the Absolute Return Hurdle (the yield of 10-year Australian Government Bonds). Additionally, the Performance Fees are subject to a high water mark.		
iNAV tickers	Bloomberg Thomson Reuters IRESS	MHG AU Equit MHG.AX MHG.AXW	y MHGIV Index MHGn.IDOC MHGNAV.ETF

¹All fees are inclusive of the net effect of GST

Fund Features

- Currency hedged version of the ASX-quoted Magellan Global Equities Fund (Managed Fund)
- Fund is actively managed
- Minimum administration for investors; no paperwork needed to trade
- Units can be bought or sold on the ASX like any other listed security
- Efficient and live pricing
- · Provision of liquidity by the Fund
- · Settlement via CHESS
- Magellan has significant investment alongside unit holders.

Performance Chart growth of AUD \$10,000*



Fund Performance*

	Fund (%)	Index (%)**	Excess (%)
1 Month	0.5	1.1	-0.6
3 Months	-3.1	-5.1	2.0
6 Months	3.5	-0.2	3.7
1 Year	6.6	1.9	4.7
3 Years (% p.a.)	10.5	9.3	1.2
Since Inception (% p.a.)	9.1	7.7	1.4

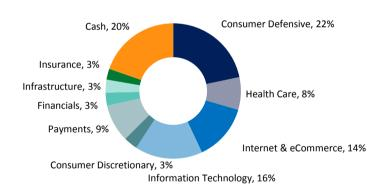
Capital Preservation Measures[^]

Adverse Markets	3 Years	Since Inception
No of observations	7	8
Outperformance consistency	86%	88%
Down Market Capture	0.6	0.6

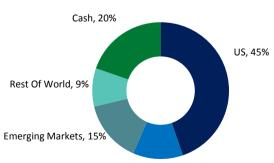
Top 10 Holdings

To alababatical and an	Cooks:#
In alphabetical order	Sector#
Alphabet Inc	Internet & eCommerce
Apple Inc	Information Technology
Facebook Inc-A	Internet & eCommerce
HCA Healthcare Inc	Health Care
Kraft Heinz Co	Consumer Defensive
MasterCard Inc	Payments
Microsoft Corp	Information Technology
Oracle Corp	Information Technology
Starbucks Corp	Consumer Defensive
Visa Inc	Payments

Sector Exposure by Source of Revenue#



Geographical Exposure by Source of Revenue#



Western Europe, 12%

Important Information: Units in the fund(s) referred to herein are issued by Magellan Asset Management Limited (ABN 31 120 593 946, AFS Licence No 304 301). Past performance is not necessarily indicative of future results and no person guarantees the future performance of the fund(s), the amount or timing of any return from the fund(s), or that the investment objectives of the fund(s) will be achieved. This material has been provided for general information purposes and must not be construed as investment advice. It does not take into account the investment objectives, financial situation or particular needs of any particular person. Investors should consider obtaining professional investment advice tailored to their specific circumstances and should read the relevant Product Disclosure Statement (PDS) applicable to the fund(s) prior to making any investment decisions. The PDS for the fund(s) is available at www.magellangroup.com.au or can be obtained by calling 02 9235 4888. Any trademarks, logos, and service marks contained herein may be the registered and unregistered trademarks of their respective owners. Nothing contained herein should be construed as granting by implication, or otherwise, any licence or right to use any trademark displayed without the written permission of the owner. No part of this material may be reproduced or disclosed, in whole or in part without the prior written consent of Magellan Asset Management Limited.

MHG43434

[^] Risk measures are calculated after fees. An adverse market is defined as a negative quarter, rolled monthly, for the MSCI World Net Total Return Index (Hedged to AUD). Down market capture shows if a fund

has outperformed a benchmark during periods of market weakness, and if so, by how much.

* Sectors are internally defined. Geographical exposure is calculated on a look through basis ba underlying revenue exposure of individual companies held within the portfolio.

Calculations are based on the monthly ASX released net asset value with distributions reinvested, after ongoing fees and expenses but excluding individual tax, member fees and entry fees (if applicable). Fund Inception 4 August 2015. Returns denoted in AUD.

** MSCI World Net Total Return Index (hedged to AUD)